

The Sierra Leone Gazette

Published by Authority

Vol. CLXIV	Thursday 30th	March,	2023	No. 16
CONTENTS		G . N .		PAGE
G.N. 50 Public Service Notices House of Parliament	PAGE 191-192	40 Re	Bank of Sierra Leone edenomination of Leone-Further I of the Transition Period	Extension 210
44 Notice of Parliament under Standing Order	192	51-52	SUPPLEMENTS	192
Accountant General's Department Quarterly Fiscal Report of the Ce Government	nent ntral 193-207		Bill The National Youth Commission (Amendment) Act, 2023	
ACCOUNTANT-GENERAL'S DEPAI Statement of Fiscal Operations (Consolidated Fund) for the monended 31st December, 2022	th	Т	Constitutional Instrument he Public Elections (Early Voting) Regulations 2023)

Freetown 30th March, 2023

Govt. Notice No. 50

PROMOTION

MINISTRY OF SOCIAL WELFARE
Lahai, Alfred, Permanent Secretary, 1.4.20.

Ministry of Political and Public Affairs Kamara, Moses, Senior Officer, Political and Public Affairs, 1.10.22.

MINISTRY OF WATER RESOURCES
Swaray, Monya, Executive Engineer, 1.11.22.
Bundu, Sallieu, Executive Engineer, 1.11.22.
Rogers, Umaru D., Executive Engineer, 1.11.22.
Jalloh, Mamadu A., Executive Engineer, 1.11.22.
Amara, Augusting, Executive Engineer, 1.11.22.

NATIONAL FIRE FORCE
Dumbuya, Abu B. S., Sub Officer, 1.11.22.
Kainesi, Henry, Sub Officer, 1.11.22.
Bangura, Fatmata, Sub Officer, 1.11.22.

Sumah, Mohamed, Sub Officer, 1.11.22. Sandy, Mohamed Munda, Sub Officer, 1.11.22. Tommy, Simpson B., Sub Officer, 1.11.22. Sowonie, Francis Bobson, Sub Officer, 1.11.22. Kamara, Modu, Sub Officer, 1.11.22. Mansaray, Abu Philip, Sub Officer, 1.11.22. Conteh, Abdulai, Sub Officer, 1.11.22. Frence, Ekundayo B., Sub Officer, 1.11.22. Mansaray, Sorie I., Sub Officer, 1.11.22. Kamara, Gibril A. B., Sub Officer, 1.11.22. Samura, Abu, Sub Officer, 1.11.22. Dumbuya, Alimamy, Sub Officer, 1.11.22. Bangura, Santigie, Sub Officer, 1.11.22. Mansaray, Ibrahim, Sub Officer, 1.11.22. Mansaray, Muskuda, Sub Officer, 1.11.22. Mattia, Philippa Messie, Sub Officer, 1.11.22. Noah, Brima, Sub Officer, 1.11.22. Sesay, Hassan, Sub Officer, 1.11.22. Manley, James, Sub Officer, 1.11.22. Dumbuya, Edith K., Sub Officer, 1.11.22. Sidikie, Foday, Sub Officer, 1.11.22 Soloku, Munda L., Sub Officer, 1.11.22. Kamara, Mohamed, Sub Officer, 1.11,22.

Swarray, Momoh, Sub Officer, 1.11.22.
Kemba, Ibrahim, Sub Officer, 1.11.22.
Nicol, Donald, Sub Officer, 1.11.22.
Kabbia, Ibrahim, Sub Officer, 1.11.22.
Abdulai, John, Sub Officer, 1.11.22.
Samura, Momoh 11, Sub Officer, 1.11.22.
Turay, Morison, Sub Officer, 1.11.22.
Sesay, Abubakarr, Sidique, Sub Officer, 1.11.22.

MINISTRY OF HEALTH AND SANITATION
Amadu, Samuel K., Mental Health Nurse, 1.11.22.

APPOINTMENT

MINISTRY OF HEALTH AND SANITATION
Gbandeh, Catherine Femusu, State Enrolled Community
Health Nurse, 8.1.20.
Baker, Samuel Halket, Registrar, 1.11.22.
Tucker, Moses A., Community Health Technicain,
1.11.22.

Human Resource Management Office Kamara, Osman S., Acting Assistant Director of Human Resource, 1.8.22.

CONFIRMATION OF APPOINTMENT

OFFICE OF THE ADMINISTRATOR AND REGISTRAR GENERAL Samura, Simithe, Data Entry Clerk, 1.11.22.

Kanu, Adaphine Showers, Data Entry Assistant Level 1, 1.8.22.

MINISTRY OF HEALTH AND SANITATION
Kallon, Catherine Khadie, Assistant Nutritionist,
1.8.21.
Kimbo, Salamatu, Assistant Nutritionist, 1.8.21.
Alhassan, Aminata, Assistant Nutritionist, 1.8.21.
Kamara, Mohamed E., Public Health Superintendent,
15.4.21.

Saidu, Isatu Zainab, Assistant Nutritionist, 1.8.21. Ndola-Myers, Ethel J. E. K., Public Health Superintendent, 15.4.21.

James, Seinya Modu Lowa, Public Health Superintendent, 12.12.21.

Kutek, Minkailu, Public Health Superintendent, 15.4.21.

Sam, Admire, Public Health Superintendent, 15.4.21. Sawyer, Patmata Konima, Assistant Nutritionist, 1.12.19.

Koademba, John Aiah, Public Health Superintendent, 12,12,21.

Ministry of Water Resources

Alaghali, Ahmad Tejan, Assistant Executive Engineer,
1.6.17.

MINISTRY OF BASIC AND SENIOR SECONDARY EDUCATION
Turay, Abdul Osman, Senior Account Assistant,
18.12.21.

Public Service Commission

Kamara, Ibrahim, Administrative Officer, 30.3.20.

Govt. Notice No. 51

The following Bill is published for general information with the memorandum of objects and reasons as supplement to this number of the Sierra Leone Gazette:—

A Bill entitled—"The National Youth Commission (Amendment) Act, 2023"— Being an Act to amend the National Youth Commission Act, 2009 and to provide for other related matters.

Govt. Notice No. 52

The following is published as supplement to this number of the Sierra Leone Gazette:-

CONSTITUTIONAL INSTRUMENT No. 3 OF 2023

The Public Elections (Early Voting) Regulations, 2023.

HOUSE OF PARLIAMENT

Govt. Notice No. 44

M.P. HR/SF/2 Vol. VII


It is hereby nothered in terms of Standing Order 47(1) of the Standing Orders of the House of Parliament that the following Bills has been published as a supplement in the Sierra Leone Gazette on the dates shown and that it is intended to introduce these Bills in the House during its current meeting:—

The Sierra Leone Public Transport Authority Act, 2023 Sierra Leone Gazette Vol. CLXIV No. 11 of 9th March, 2023.

PARAN UMAR TARAWALLY, Clerk of Parliament.

The Sierra Leone Ports and Habours Authority Act, 2023 Sierra Leone Gazette Vol. CLXIV No. 8 of 9th March, 2023.

PARAN UMAR TARAWALLY, Clerk of Parliament. Govt. Notice No. 45



QUARTERLY FISCAL REPORT OF THE CENTRAL GOVERNMENT

Accountant General's Department, Ministry of Finance

ABSTRACT

The Quarterly Fiscal Report of the Central Government as set out on the pages below have been prepared in accordance with the provisions of the Public Financial Management Act of 2016 (PFM Act 2016 Section 66 (2))

QUARTER 4, 2022

1. Introduction

This quarterly report has been prepared in accordance with the Public Financial Management Act, 2016.

2. Basis of Presentation

This report has been prepared using the actual revenue and expenditure of the Consolidated Fund and central Government. The accompanying Statement of Receipts and Payments includes budget for the period January to December 2022 and actuals for quarters 1 to 4 of the year 2022 compared to budget for the same year. The report is broadly prepared in the form of a statement, which categorises revenue and expenses followed by analysis of revenue by the various streams and expenditure by Ministries, Departments, Projects and Agencies as well as by categories. This report gives an insight of expenditure pattern across the central government. The report is designed to provide the required information needs of various stakeholder.

On a daily basis, budget execution processes are carried out by Ministries, Departments and Agencies in compliance with sections 55 - 65 of the Public Financial Management Act 2016.

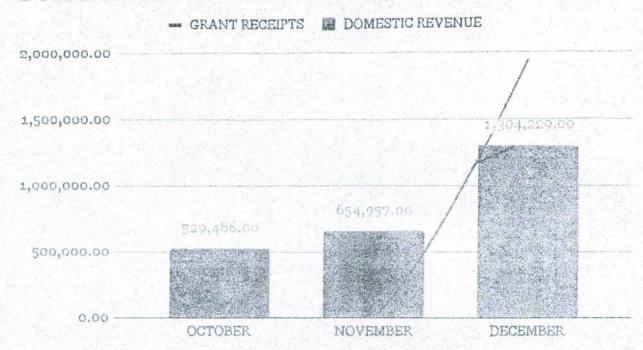
The summary management report presented below provides an overview of the financial activities of the central Government for the period ending 31st December 2022, against annual budget.

3. Total Revenue

Total Consolidated revenue collected in quarter 4, 2022 was SLE 4,441,513 thousand, of which SLE 2,488,672 thousand is domestic revenue while SLE 1,952,841 thousand is grant from Development Partners. The chart below illustrates monthly revenue pattern for the quarter ending 31st December, 2022.


CHART 1

DOMESTIC REVENUE and GRANT RECEIPTS



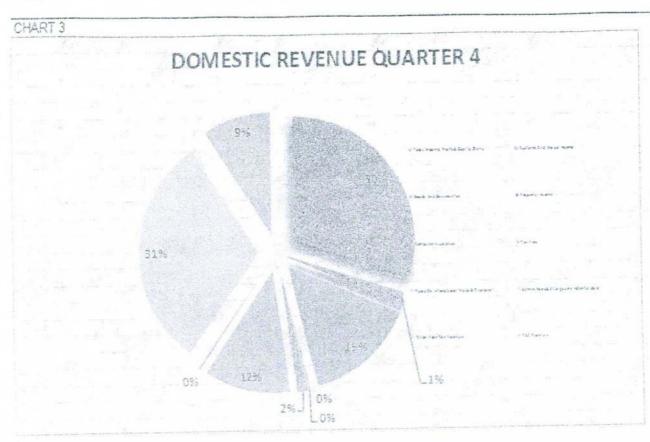
Further, the chart below summarises the quarterly revenue between domestic and external for consolidated for quarter 4 of 2022.

CHART 2



4. Domestic Revenue

The consolidated domestic revenues for quarter 4 of 2022, consist of Tax on Income, Profits & Capital Gains which contributed SLE 746,048 thousand or 30% of the total domestic revenue, Customs and Excise Income was SLE34,188 thousand or 1%, Goods and Services Tax (GST) amounted to SLE 373,903 thousand or 15%.



Purthermore, Taxes On International Trade & Transport SLE 290,543 thousand which is 12%, TSA Transfers SLE 229,316 or 9% and other taxes and non-tax revenue SLE 766,706 making 31% of domestic revenue.

The chart above illustrates the composition of consolidated domestic revenues for quarter 4, 2022.

The table explains the chart further.

Table 1-'DOMESTIC REVENUE ANALYSIS - Quarter 4, 2022

	Budget Jan 22 - Dec 22	Oct-22	Nov-22	Dec-22	CRF Quarter Ending Dec 22	Project and Subvented Agencies	Quarterly Total	Percentage quarterly total
	SLED00	SLE000	SLEDOD	SLE000	SLEDGO	SLEDGO	SLEGGO	%
Domestic Revenue Collection					1000			-
Taxes income Profes & Capital Gains	2,709,000	201,353	218,452	326.242	745.048	-	745.048	29.75
Customs And Excise Income	1,737,100	19.335	14,753	100				
Goods And Services Tax	519,188	101,303	137,772		34,138		34,188	1.3
Property/name	316,000	121,200		134,828	373,903	2 700	373,903	- 14.9
CompulsoryLigenses	The state of the s	-	522	440	942		982	0.04
Tax Fees	286,260	94	1,875	1,227	3,196	-	3,196	0.13
	304,858	16,242	10,957	9,242	36,441		38,441	1.4
Taxes On Interational Trade 3 Transport	844,812	54,087	113,944	82832	290,643		290,543	11.59
Admin, Fees& Charges,Inondental Sale	141,751	5,295	2,805	319	9.011		9.011	0.30
Cher Non-Tax Revenue	267,406	22,725	67,488	674,851	766,084	19,034	784,098	31.27
TSA Transière	413,125	53,480	85,489	74,347	229,316	10,024	The same of the same of	
Total	7.642,500	529,486	654.957	1,354,229	2,488,672	19,034	2.507,706	9.14

5. Expenditure Payments

During the quarter ending 31st December 2022, total amount expended was SLE4,383,408 thousand. This consists of total operating expenses including finance cost for both domestic and external debt as well as arrears payments and loan amortisation.

Description	Budget FY 2022	CRF 'Quarter 4	Project and Subvented Agencies	Total (Quarter 4)
OPERATING EXPENSES	SLE000	SLE000	SLE000	SLE000
Wages, Salaries and Allowances	3,667,348	984,589	912,854	1,897,443
Sodal Security and Benefit Non-Salary, Non-Interest Recurrent	230,652	184,242		184,242
Expenditure	1,317,011	1,327,415	1,960,212	3,287,627
Current Transfers	2,776,616	1,052,260		1,052,260
Capital Expenditure & Capital Transfers	1,368,975	483,537	2,919,076	3,402,613
Total Operating Expenses	9,360,602	4,032,043	5,792,142	9,824,185
_oan Amortization	739,958	351,365	-	351,365
Total Expenditure Payments	10,100,560	4,383,408	5,792,142	10,175,550

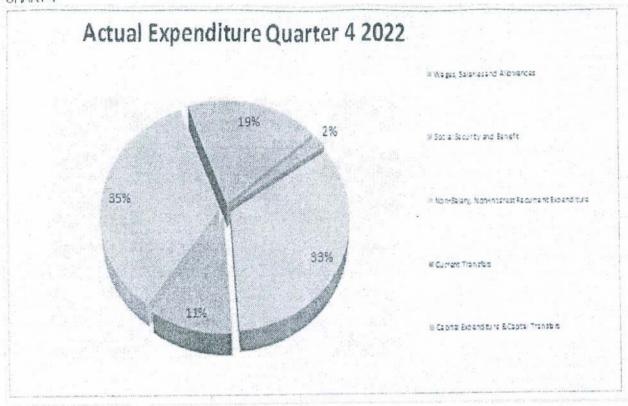
The total operating expenses amounted to SLE4,032,043 thousand, which comprised of a total amount of SLE984,589 thousand spent on Wages, Salaries and SLE184,242 thousand on social security and employees' benefits.

Jan 22 - Dec 22	Oct-22	Nov-22	De ¢-22	CRF*Quarter Ending Dec 22	Project and Subvented Agencies	Total
\$LE000	SLED 00	SLE000	SLEGGO	SLE000	SLE0 00	SLE0 00
3,667,348	343,124	329,631	311.834	984,589	912854	1,897,44
230,652	30,164	81,095			012,004	184.24
						304,24
1,317,011	246,799	228,999	851619	1.3.27.415	4 900 242	3,287,52
2,776,616	327.749	340,133	to the first of the second sec		1,000,212	1,052,26
1,368,975		165.629			2 042 070	
9,360,602	1,002,814		The second second second second	CONTRACTOR OF THE PERSON NAMED IN COLUMN	NAME OF TAXABLE PARTY OF TAXABLE PARTY.	3,492,51 9,824,18
	\$LE000 3,667,348 230,662 1,317,011 2,776,616 1,268,975	\$LE000 \$LE000 3,667,348 343,124 230,652 30,164 1,317,011 246,799 2,776,616 327,749 1,368,975 54,978	SLE000 SLE000 SLE000 3,667,348 343,124 325,631 230,652 30,164 81,055 1,317,011 246,799 228,998 2,776,616 327,749 340,133 1,268,575 54,978 165,629	SLE000 SLE000 SLE000 SLE000 3,667,348 343,124 329,631 311,834 230,662 30,164 81,095 72,983 1,317,011 246,799 228,996 851,619 2,776,616 327,749 348,133 384,378 1,368,975 54,978 165,629 262,930	SLE000 SLE000 SLE000 SLE000 SLE000 3,667,348 343,124 329,631 311,834 9.84,589 230,652 30,164 81,095 72,983 184,242 1,317,011 246,799 228,996 851,619 1,327,415 2,776,616 327,749 340,133 384,378 1,052,260 1,268,975 54,978 165,629 282,930 483,537	SLE000 S

SLE1,327,415 thousand was spent on Non-Salary, Non-Interest Recurrent Expenditure, SLE1,052,260 thousand on Current transfers and to SLE483,537 thousand on Capital Expenditure and Transfers which included interest on external debt. Total expenses above are those of consolidation.

Finance cost comprises of domestic interest which is SLE446,716 thousand and foreign interest amounted to SLE45,253 thousand. The chart below illustrates the composition of expenditure payments for quarter 4, 2022.

CHART 4



6. Projects and Sub-Vented Agencies Receipts

The external grant receipts by projects for the period under review was SLE170 thousand. Agencies domestically generated revenue amounted to SLE19,034 thousand. Thus; giving total revenue from projects and sub-vented agencies to SLE19,204 thousand.

7. Statement of Fiscal Operations

STATEMENT OF FISCAL OPERATIONS

For The Quarter Ending 31st December 2022

10 J. F.	Revised Budget for the				Action	lls for2022		
Description	Jan 22- Dec 22	YID	Oct-22	Nov-22	Dec22	CRF 'Quarter Ending Dec 22	Project and Subvented Agencies	QIR4
	Stre, 000	SLe' 000	SLe' 000	SLe' 000	SLe' 000	SLe' 000	SLe' 000	SLe' 000
Domestic Revenue Collection								
Taxes Income, Profits&Capital Gains	2,709,000	3,007,493	201,353	218,452	326,242	746,048		746,048
Customs And Exaise Income	1,737,100	281,702	19,335	14,753	100	34,188	-	34,188
Goods And Services Tax	619,188	938,975	101,303	137,772	134,828	373,903	354	374,257
Property Income	316,000	405,375	-	522	440	962	-	962
Compulsory Licenses	286,260	60,798	94	1,875	1,227	3,196	-	3,196
Tax Fees	304,858	140,365	16,242	10,957	9,242	36,441	-	36,441
Taxes On Interational Trade& Transport	844,812	1,288,057	94,067	113,844	82,632	290,543	-	290,543
Admin. Fees& Charges, Incindental Sale	144,751	69,873	5,886	2,805	319	9,011	-	9,011
Other Non-Tax Revenue	267,406	1,285,886	22,725	67,488	674,851	765,064	18,680	783,744
TSATransfers	413,125	765,410	68,480	86,489	74,347	229,316	S CONSTRUCTION OF	229,310
Total Domestic Revenue	7,642,500	8,243,935	529,486	654,957	1,304,229	2,488,672	19,034	2,507,70
Grants Receipts (Direct Grant Budgetary Support) Bilateral Grants and Transiers Grants From International Organisations Other Projects	2300473	18,580 3,317,638	732 796	2,369	2,044 1,946,901	5,144 1,947,696	170	5,314 1,947,69
Total Grant Receipts	2,300,473	3,336,218	1,528	2,369	1,948,945	1,952,841	170	1,953,01
Total Receipts	9,942,973	11,580,153	531,013	657,326	3,253,173	4,441,513	19,204	4,460,71

Description	Revised Budget for the year	or the							
	Jan 22 - Dec 22	YTD	Oct-22	Nov-22	Dec-22	CRF 'Quarter Ending Dec 22	Project and Subvented Agencies	QTR 4	
OPERATING EXPENSES	SLe' 000	SLe' 000	SLe' 000	SLe' 000	SLe' 000	SLe' 000	. SLe' 000	SLe' 000	
Wages, Salaries and Allowances	3,667,348	4,435,967	343,124	329,631	311,834	984,589	912,854	1,897,443	
Social Security and Benefit	230,652	611,851	30,164	81,095	72,983	184,242		184,242	
Non-Salary, Non-Interest Recurrent Expenditure	1,317,011	5,037,971	246,799	228,996	851,619	1,327,415	1,960,212	3,287,627	
Current Transfers	2,776,616	2,976,953	327,749	340,133	384,378	1,052,260		1,052,260	
of which: Transfers to Tertiary Educational Institutions Transfer to Local Council	80,906 115,687	90,921 3.410		-	-		-		
Transfer to Road Fund	134,434	221,771	13,402	12,927	8,605	24.024		0400	
TSA Expenditure National Revenue	380,900	580,840	53,654	71,990	59,284	34,934 184,928		34,934 184,928	
Authority	207,721	255,809	13,900	20,020	18,650	52,570	-	52,570	
Domestic Interest Capital Expenditure &Capital	1,260,249	1,343,496	120,611	128,689	197,416	446,716	-	446,710	
Transfers Of which: Foreign	1,368,975	1,802,686	80,417	270,553	267,931	618,900	2,919,076	3,537,976	
Interest	178,724	144,430	1,555	11,024	32,673	45,253		45, 253	
	9,360,602	14,865,428	1,028,253	1,250,408	1,888,745	4,167,406	5,792,142	9,959,548	

82,371	(3,285,275)	(497,239)	(593,082)	1,364,428	274,107	(5,772,938)	(5,498,831)
-	32,371	82,371 (3,285,275)	82,371 (3,285,275) (497,239)	82,371 (3,285,275) (497,239) (593,082)	82,371 (3,285,275) (497,239) (593,082) 1,364,428	82,371 (3,285,275) (497,239) (593,082) 1,364,428 274,107	82,371 (3,285,275) (497,239) (593,082) 1,364,428 274,107 (5,772,938)

Description	Revised Budget for the year				Actu	als for 2022		
	Jan 22-Dec 22	YTD	Oct-22	Nov-22	Dec-22	CRF 'Quarter Ending Dec 22	Project and Subvented Agencies	QIR4
	SLe' 000	SLe' 000	SLe' 000	SLe' 000	SLe' 000	SLe' 000	SLe' 000	SLe' 000
Financing Items								
Long Term Domestic Debt	1,135,500	737,756	7,250	62,344	114,042	183,636	-	183,636
Short Term Domestic Debt	1,595,000	4,311,074	346,665	94,638	900,266	1,341,569	-	1,341,569
Of which: Ways & Means	328,691	40,783	243,795	20,102	74,505	149, 189	-	149,189
Bridging loan	642,000	-	-	-	-		, -	
Treasury Bills	199,562	1,054,371	102,869	114,740	974,771	1,192,380	-	1,192,380
Loan Amortization	(739,958)	268,634	50,264	69,718	231,383	351,365	-	351,365
Cheques payable	(100,000)	556,552	6,729	302,594	302,594	611,916	-	611,916
Total Financing	1,890,542	5,874,016	410,908	529,294	1,548,284	2,488,486	4.1	2,488,486
Increase/(Decrease) in Bank Referees during the period	2,472,913	2,588,741	(86,332)	(63,788	2,912,712	2,762,593	(5,772,938)	(3,010,345

COMPARATIVE ANALYSIS OF ESTIMATED AND ACTUAL COSTS FOR WAGES, SALARIES AND EMPLOYEES BENEFITS BY MDA

for the quarter ending 31st December 2022

Amounts in thousands new of Leones

MDA Code	Description	Budget Estimates	Actual Quarter 1 to 4	Surplus/ (Shortfall)
Cone		FY 2022	2022	2022
101	Cl d E-volumente	135,297	143,334	(8,036)
101	Charged Emoluments Ministry of Political and Public Affairs	2,872	2,856	16
105	Office of the Chief of Staff	19,981	17,866	2,115
106	Ministry of Local Government & Rural Development	44,462	44,108	354
107	Sierra Leone Small Årms Commission	3,297	3,496	(199)
108	Independent Commission for Peace and National Cohesion	2,600	5,312	(2,712)
109	Office of the Secretary to the President	103,966	138,567	(34,601)
110	Office of the Secretary to the President	23,367	37,970	(14,603)
112		33,079	42,133	(9,053)
116	Parliamentary Service Commission	6,625	7,600	(974)
117	Cabinet Secretariat	86,830	95,382	(8,552)
118	Supreme Court	41,574	49,712	(8,138)
121	Audit Service Sierra Leone	16,340	16,793	(453)
122	Human Resource Management Office	5,671	5,895	(224)
123	Public Service Commission	34,814	36,649	(1,835)
124	Law Officers' Department		3,556	(3.556)
125	Local Court's Administration	1,836	2.134	(298)
126	Independent Police Complaints Board	10,481	32,408	(21,927)
127	Ministry of Planning and Economic Development	290,961	454,070	(163.109)
128	Ministry of Foreign Affairs & International Cooperation	127,220	145,684	(18,464)
129	Ministry of Finance	2,245	2,215	30
131	Revenue Appellate Board	25,945	34,346	(8,401)
132	Accountant General's Department	26,408	27,984	(1,576)
133	Ministry of Information and Communications	34,048	40,430	(6,382)
134	National Electoral Commission of Sierra Leone	4,552	4,259	293
137	National Commission for Democracy	23,090	21,841	1,249
138	Statistics Sierra Leone	7,693	7,498	196
139	National Commission for Privatisation	12,087	8,970	3,117
140	Mass Media Services (SLBC Staff)	689	679	10
141	Government Printing Department	10,095	11.819	(1,725)
142	National Public Procurement Authority	17,778	37,591	(19,813)
144	National Commission for Human Rights	3,794	4,235	(441)
145	Rights to Access Information Commission	2,500		2,500
146	Ministry of Western Region	223,923	237,883	(13,960)
201	Ministry of Defence:	40,955	27 700	3,363
203	National Civil Registration Authority	433	W. W. W.	(1,555)
205	Ministry of Internal Affairs	282,164	200	(47,752)
206		41,938	***	2004294014006000
207		8,072		
208	National Fire Authority	0,07	1,000	

COMPARATIVE ANALYSIS OF ESTIMATED AND ACTUAL COSTS FOR WAGES, SALARIES AND EMPLOYEES BENEFITS BY MDA

for the quarter ending 31st December 2022

Amounts in thousands new of Leones

	Grand Total	3,898,000	4,586,751	(688,751)
01	Transfers to Local Councils	32,082	32,211	(129)
12	Unallocated Head of Expenditure		498	(498)
28	National Investment Board	5,123	-	5,123
127	National Fertilizer Regulatory Agency	471	3,209	(2,738)
126	Sierra Leone Seed Certification Agency	1,293	4,718	(3,425)
122	Sierra Leone Meteorological Agency	5,550	4,683	866
121	Small and Medium Enterprises Development Agency	6,393	9,529	(3,137)
119	Sierra Leone Local Content Agency	3,420	3,174	246
118	Sierra Leone Agricultural Research Institute	16,835	15,031	1,804
17	Nuclear Safety and Radiation Protection Authority	4,876	3,523	1,353
14	Ministry of Water Resources	16,948	21,836	(4,888)
13	Sierra Leone Electricity and Water Regulatory Commission	4,955	4,842	113
11	Road Maintenance Fund Administration (SLRA Staff)	28,778	30,450	(1,672)
10	National Protected Area Authority	19,043	20,478	(1,436)
09	Ministry of Trade and Industry	28,025	28,290	(266)
08	Ministry of Works, Housing and Infrastructure	3,978	4,456	(478)
07	Ministry of Employment Labour and Social Security	4,145	5,149	(1,005)
06	Ministry of Energy	5,923	6,961	(1,038)
05	Ministry of Tourism and Cultural Affairs (National Tourist Board and Relics Commission)	9,333	9,746	(413)
04	Ministry of Transport and Aviation	5,135	4,663	472
03	Ministry of Mines and Mineral Resources	34,079	35,714	(1,393)
02	Ministry of Agriculture, Forestry and Food Security Ministry of Fisheries and Marine Resources	2,529	3,921	(312)
10		17,939	18,251	309
45	Pharmacy Board Services	2,622	324,967 2,313	(134,156)
41	Pensions, Gratuities and Retirement Benefits	190,811	4,244	(1,066)
20	National Sports Authority	3,177	5,755	(1,440)
19	Ministry of the Environment Ministry of Gender & Children's Affairs	2,178 4,315	7.5±h)(7.5=30	(1,498)
8			3,676	(283)
17	SL. Council for Post Grad Colleges Health Specialist	460	743	2,081
15	Teaching Hospital Complex Administration	2,081	3,805	(679)
14	National HIV and AIDS Commission	3,126	5,761	(866)
13	Teaching Service Commission National Youth Service	11,680 4,895	13,430	(1,749)
12	Health Service Commission	3,478	3,078	400
11	Ministry of Youth Affairs	6,064	5,602	462
10		16,648	15,217	1,430
08	National Pharmaceutical Procurement Unit National Commission for Social Action	6,838	5,327	1,512
07	Ministry of Lands, Country Planning and the Environment	6,216	7,303	(1,088)
05 06	Ministry of Social Welfare, Gender & Children's Affairs	9,604	9,558	47
04	Ministry of Health and Sanitation	455,881	559,581	(103,700)
03	Ministry of Tourism and Cultural Affairs	760	743	17
02	Ministry of Sports	6,944	6,131	813
01	Ministry of Basic and Senior Secondary Education	788,043	787,725	318
00	Ministry of Technical and Higher Education	308,595	347,047	(38,452)
13	National Disaster Management Agency	10,000	12,294	(2,294)
12	National Drugs Law Enforcement Agency	1,519	1,339	179
11	Immigration Department	7,029	6,068	961
10	Office of National Security	17,633	15,755	1,878
1.6	Central Intelligence and Security Unit	10,869	11,401	(532

COMPARATIVE ANALYSIS OF ESTIMATED AND ACTUAL COSTS FOR NON SALARY, INTEREST AND RECCURENT EXPENDITURE BY MDA

for the quarter ending 31st December 2022

Amounts in thousands of new Leones

MDA Code	Description	Budget Estimates FY 2022	Actual Quarter 1 to 4 2022	Surplus/ (Shortfall) 2022
105	Ministry of Political and Public Affairs	2,424	4,294	(1,870)
106	Office of the Chief of Staff	21,410	36,758	(15,348)
107	Ministry of Local Government & Rural Development	16,583	20,469	(3,886)
108	Sierra Leone Small Arms Commission	1,260	1,260	0
109	Independent Commission for Peace and National Cohesion	2,000	3,000	(1,000)
110	Office of the President	76,532	186,339	(109,807)
112	Office of the Vice President	18,693	36,780	(18,087)
116	Parliament	36,717	44,617	(7,900)
117	Cabinet Secretariat	3,147	3,886	(739)
118	Supreme Court	15,000	16,503	(1,503)
121	Audit Service Sierra Leone	11,411	11,599	(188)
122	Human Resource Management Office	3,500	4,604	(1,104)
123	Public Service Commission	3,097	5,696	(2,599)
124	Law Officers' Department	23,394	22,881	513
125	Local Courts	494		494
126	Independent Police Complaints Board	1,251	1,125	126
127	Ministry of Planning and Economic Development	16,710	14,774	1,936
128	Ministry of Foreign Affairs & International Co-operation	104,453	115,063	(10,610)
129	Ministry of Finance	68,431	116,664	(48,233)
130	National Revenue Authority (NRA)	207,721	204,210	3,511
131	Revenue Appellate Board	932	866	66
132	Accountant General's Department	25,000	23,238	1,762
133	Ministry of Information and Communication	4,000	10,056	(6,056)
134	National Electoral Commission (NEC)	300,000	192,519	107,481
137	National Commission for Democracy	1,500	1,700	(200)
138	Statistics - Sierra Leone	6,000	6,000	0
139	National Commission for Privatisation (NCP)	2,000	68,392	(66,392)
140	Mass Media Services	3,000	3,000	0
141	Government Printing Department	3,416	3,122	294
142	National Public Procurement Authority (NPPA)	5,500	9,990	(4,490)
143	Justice and Legal Service Commission	466	466	(0)
144	Human Rights Commission Sierra Leone	2,000	1,900	100
145	Rights to Access Information Commission	1,800	1,700	100
146	Ministry of Western Region	1,000	1,000	
201	Ministry of Defence	112,351	284,752	(172,401)
203	National Civil Registration Authority	5,197	5,197	0
205	Ministry of Internal Affairs	3,000	3,840	(840)
206	Sierra Leone Police	110,095	250,230	(140,135)
207	Sierra Leone Correctional Services	60,665	169,601	(108,936)

|Quarterly Fiscal Report (October to December), 2022.

COMPARATIVE ANALYSIS OF ESTIMATED AND ACTUAL C OSTS FOR NON SALARY, INTEREST AND RECCURENT EXPENDITURE BY MDA

for the quarter ending 31st December 2022

208	National Fire Authority Amounts in thousand	5,982	5,974	
209	Central Intelligence & Security Unit	10,000	15,685	
210	Office of National Security	9,200		(5,685
211	Immigration Department	7,335	39,658	(30,458
212	National Drugs Law Enforcement Agency	796	6,622	713
213	National Disaster Management Agency		698	98
300	Ministry of Technical Higher Education	14,500	14,399	101
301	Ministry of Education, Science and Technology	126,781	133,161	(6,380)
302	Ministry of Sports	31,299	505,243	(473,944
303	Ministry of Tourism and Cultural Affairs	3,685	2,687	998
304	Ministry of Health and Sanitation	3,576 55,782	3,905	(329)
05	Ministry of Social Welfare, Gender & Children's Affairs		179,636	(123,854)
06	Ministry of Lands, Country Planning and the Environment	15,160	11,935	3,225
07	National Pharmaceutical Procurement Unit (NPPU)	3,510	3,145	365
08	National Commission for Social Action	75,063	57,496	17,567
	Dental and Medical Board	2,880	2,880	(0)
	Ministry of Youth Affairs	628	*	628
	Health Service Commission	5,802	8,539	(2,737)
	Teaching Service Commission	2,201	2,880	(679)
	National Youth Service	2,656	-	2,656
	National HIV and AIDS Commission	2,500	1,770	730
	Teaching Hospital Complex Administration	2,500	2,134	366
	Civil Service Training College	2,000	833	1,167
	Post Graduate College of Health Specialist	683	623	60
	Ministry of Environment	2,754	1,377	1,377
	Ministry of Gender & Children's Affairs	3,837	29,222	(25,385)
	National Sports Authority	4,010	4,377	(367)
	Pharmacy Board Services	26,567	84,327	(57,760)
	Ministry of Agriculture, Forestry and Food Security	4,500	7,077	(2,577)
	Ministry of Fisheries and Marine Resources	34,529	235,208	(200,679)
	Ministry of Mines and Mineral Resources	15,375	8,779	6,596
	Ministry of Transport and Aviation	4,151	2,862	1,289
	Ministry of Tourism and Cultural Affairs	56,388	3,380	53,008
	Ministry of Energy	9,501	6,815	2,687
	Ministry of Labour and Social Security	126,503	314,037	(187,534)
	Ministry of Works, Housing and Infrastructure	6,821	9,118	(2,297)
	Ministry of Trade and Industry	12,664	32,920	(20,256)
	National Protected Area Authority	17,284	15,153	2,131
	Road Maintenance Fund	3,261	3,465	(204)
	National Telecommunications Commission	134,434	163,491	(29,057)
	Sierra Leone Electricity and Water Regulatory Commission	201,628	176,277	25,351
	Ministry of Water Resources	954	7	954
	Sierra Leone Maritime Administration	15,737	6,14,5	9,592
	Civil Aviation Authority	36,010	69,634	(33,624)
	Nuclear Safety and Radiation Protection Authority	46,351	77,869	(31,518)
	Sierra Leone Agricultural Research Institute (SLARI)	3,000	2,299	701
	ocal Content Agency	3,700	2,014	1,686
	Content Agency	3,000	2,000	1,000

COMPARATIVE ANALYSIS OF ESTIMATED AND ACTUAL C OSTS FOR NON SALARY, INTEREST AND RECCURENT EXPENDITURE BY MDA

for the quarter ending 31st December 2022

Amounts in thousands of new Leones

420	Sierra Leone Environmental Protection Agency	32,557	64,931	(32,374)
421	Small and Medium Enterprises Development Agency	1,671	936	735
422	Sierra Leone Meteorological Agency	1,636	1,726	(90)
423	Sierra Leone Petroleum Regulatory Agency	12,370	37,877	(25,507)
424	Sierra Leone Petroleum Directorate	7,264	56,718	(49,454)
425	Sierra Leone Road Safety Authority	44,720	88,649	(43,929)
426	Sierra Leone Seed Certification Agency	1,500	1,500	-
427	National Fertilizer Regulatory Agency	1,500	1,500	
428	National Investment Board	841	1,553	(712)
509	Change in Arrears	100,000	402,082	(302,082)
601	Public Debt Charges	1,260,249	3,265,173	(2,004,924)
602	External Debt Service Payment	918,682	125,024	793,658
610	Contingency Expenditure	8,119	-	8,119
611	Special Warrants of the President	6,329	23,672	(17,343)
612	Unallocated Head of Expenditure	6,429	2,672	3,757
614	National Corona Virus Emergency Response Centre(NaCOVERC)	174,000	9,600	164,400
701	Transfers to Local Councils	115,687	147,683	(31,996
Grand'	Total	5,133,182	8,377,135	(3,243,953)

COMPARATIVE ANALYSIS OF ESTIMATED AND ACTUAL COSTS FOR DOMESTIC CAPITAL/ DEVELOPMENT EXPENDITURE BY MDA

for the quarter ending 31st December 2022

Amounts in thousands of new Leones

MDA Code	Description	Budget Estimates	Actual Quarter 1 to 4	Surplus/ (Shortfall)	
		FY 2022	2022	2022	
105	Ministry of Political and Public Affairs	*	50	(50)	
107	Ministry of Local Government & Rural Development	2,769	737	2.032	
110	Office of the President	7,000	6,632	368	
116	Parliament	500	605	(105	
117	Cabinet Secretariat	1,008	315	69:	
118	Supreme Court	380		380	
121	Audit Service Sierra Leone	2,000	2,000		
122	Human Resource Management Office		174	(174	
123	Public Service Commission		996	(996	
124	Law Officers' Department	811	473	331	
127	Ministry of Planning and Economic Development	12,750	7,406	5,34	
128	Ministry of Foreign Affairs & International Co-operation	5,000	5,161	(161	
129	Ministry of Finance	15,000	31,891	(16,891	
132	Accountant General's Department	*	3,205	(3,205	
133	Ministry of Information and Communication	9,423	3,981	5,44	
134	National Electoral Commission (NEC)	2,769	1,700	1,06	
137	National Commission for Democracy	¥	5000		
138	Statistics - Sierra Leone	2,769	38,600	(35,831	
141	Government Printing Department	2,000	3,560	(1,560	
201	Ministry of Defence	5,000	4,384	61	
203	National Civil Registration Authority	9,000	4,876	4,12	
205	Ministry of Internal Affairs	3,923	386	3,53	
206	Sierra Leone Police	10,000	56,560	(46,560	
207	Sierra Leone Correctional Services	1,000	996		
208	National Fire Authority	750	526	2.2	
209	Central Intelligence & Security Unit	1,500	17,149	(15,649	
300	Ministry of Technical Higher Education	15,873	575	15,29	
301	Ministry of Education, Science and Technology	369,843	40,587	329,25	
302	Ministry of Sports		1,383	(1,38)	
303	Ministry of Tourism and Cultural Affairs	923	280	64	
304	Ministry of Health and Sanitation	30,882	23,920	6,9	
305	Ministry of Social Welfare, Gender & Children's Affairs	2,300	319	1,98	
306	Ministry of Lands, Country Planning and the Environment	923	4,550	(3,62)	
308	National Commission for Social Action	8,453	8,185	26	
310	Ministry of Youth Affairs	19,391	7,313	12,07	
313	National Youth Service	1,500	1,900	(400	
318	Ministry of Environment	10,729	12,035	(1,300	

COMPARATIVE ANALYSIS OF ESTIMATED AND ACTUAL COSTS FOR DOMESTIC CAPITAL/ DEVELOPMENT EXPENDITURE BY MDA

for the quarter ending 31st December 2022

Amounts in thousands of new Leones

	Grand Total	1,208,253	1,802,686	(594,433)
701	Transfers to Local Councils	35,159	10,000	25,159
612	Unallocated Head of Expenditure	-	3,742	(3,742
602	External Debt Service Payment		244,561	(244,561
417	Nuclear Safety and Radiation Protection Authority	500	1,100	(600)
414	Ministry of Water Resources	86,062	164,010	(77,948
410	National Protected Area Authority	750	110	640
409	Ministry of Trade and Industry	19,384	71	19,313
408	Ministry of Works, Housing and Infrastructure	352,176	872,459	(520,283)
407	Ministry of Labour and Social Security	831	331	500
406	Ministry of Energy	37,025	156,237	(119,212)
405	Ministry of Tourism and Cultural Affairs	4,600		4,600
404	Ministry of Transport and Aviation	3,923	46,464	(42,541)
402	Ministry of Fisheries and Marine Resources	11,615	3,194	8,421
401	Ministry of Agriculture, Forestry and Food Security	97,675	6,998	90,677
319	Ministry of Gender & Children's Affairs	2,384	-	2,384
318	Ministry of Environment	10,729	12,035	(1,306)

Richard S. Williams Accountant General Government of Sierra Leone

|Quarterly Fiscal Report (October to December), 2022.

ACCOUNTANT-GENERAL'S DEPARTMENT

Govt. Notice No. 46

PUBLIC NOTICE

In accordance with Section 66(1) of the Public Financial Management Act, 2016 a Statement of Receipts into and Payments out of the Consolidated Fund for the month of December, 2022 as compared with Budgetary Estimates for the year is hereby published.

STATEMENT OF FISCAL OPERATIONS (CONSOLIDATED FUND)

for the month ended 31st December 2022

	Budget for the year 2022	Actuals For 2022	Actuals For 2022	
	Jan 22 - Dec 22	Dec 22	Jan - Dec	
Domestic Revenue Collection	SLE' 000	SLE' 000	SLE, 000	
Taxes Income, Profits & Capital Gains	2,709,000	326,242	3,028,252	
Customs And Excise Income	1,737,100	100	296,848	
Goods And Services Tax	619,188	134,828	901.777	
Property Income	316,000	440	307,617	
Compulsory Licenses	286,260	1,227	23,831	
Tax Fees	304.858	9,242	100,741	
Taxes On International Trade & Transport	844.812	82,632	1,288,143	
Admin. Fees & Charges, Incidental Sale	144,751	319	98,263	
Other Non-Tax Revenue	267,406	31,730	562,442	
TSA Transfers	413,125	74,347	794,636	
Total Domestic Revenue	7,642,500	661,108	7,402,549	
Grants Receipts (Direct Grant Budgetary :	Support) 2,300,473	-	11.887	
Bilateral Grants and Transfers Grants From International Organisations Other Projects		-	11,887 638,267	
Bilateral Grants and Transfers Grants From International Organisations Other Projects				
Bilateral Grants and Transfers Grants From International Organisations Other Projects Fotal Grant Receipts	2,300,473	661,108	638,267 -	
Bilateral Grants and Transfers Grants From International Organisations	2,300,473 2,300,473		638,267 650,154	
Bilateral Grants and Transfers Grants From International Organisations Other Projects Fotal Grant Receipts Potal Receipts DPERATING EXPENSES Wages, Salaries and Allowances	2,300,473 2,300,473	MACHINE PROPERTY TO A TO THE BURBLE CONTROL OF THE BURBLE CONTROL	638,267 650,154 8,052,703	
Bilateral Grants and Transfers Grants From International Organisations Other Projects Fotal Grant Receipts Fotal Receipts DPERATING EXPENSES Wages, Salaries and Allowances Social Security and Benefit	2,300,473 2,300,473 9,942,973 3,667,348 230,652	333,013	638,267 650,154 8,052,703	
Bilateral Grants and Transfers Grants From International Organisations Other Projects Fotal Grant Receipts Potal Receipts DPERATING EXPENSES Wages, Salaries and Allowances Social Security and Benefit Non-Salary, Non-Interest Recurrent Expendi	2,300,473 2,300,473 9,942,973 3,667,348 230,652	333,013 73,140	638,267 650,154 8,052,703 3,675,70' 589,530	
Bilateral Grants and Transfers Grants From International Organisations Other Projects Fotal Grant Receipts Fotal Receipts DPERATING EXPENSES Wages, Salaries and Allowances Social Security and Benefit Non-Salary, Non-Interest Recurrent Expendicurrent Transfers	2,300,473 2,300,473 9,942,973 3,667,348 230,652 1,317,011 2,776,616	333,013 73,140 268,438	638,267 650,154 8,052,703 3,675,70' 589,530 2,343,32'	
Grants From International Organisations Other Projects Fotal Grant Receipts Fotal Receipts DPERATING EXPENSES Wages, Salaries and Allowances Social Security and Benefit Non-Salary, Non-Interest Recurrent Expendicurrent Transfers of which: Transfers to Tertiary Educational Ins	2,300,473 2,300,473 9,942,973 3,667,348 230,652 ture 1,317,011 2,776,616 stitutions 80,906	333,013 73,140	638,267 650,154 8,052,703 3,675,70 589,530 2,343,320 3,056,13	
Grants From International Organisations Other Projects Fotal Grant Receipts Fotal Receipts DPERATING EXPENSES Wages, Salaries and Allowances Social Security and Benefit Non-Salary, Non-Interest Recurrent Expendicurrent Transfers of which: Transfers to Tertiary Educational Institute Transfer to Local Council	2,300,473 2,300,473 9,942,973 3,667,348 230,652 ture 1,317,011 2,776,616 80,906 115,687	333,013 73,140 268,438	638,267 650,154 8,052,703 3,675,70 589,536 2,343,329 3,056,133 50,773	
Grants From International Organisations Other Projects Fotal Grant Receipts Fotal Receipts DPERATING EXPENSES Wages, Salaries and Allowances Social Security and Benefit Non-Salary, Non-Interest Recurrent Expendicurrent Transfers of which: Transfers to Tertiary Educational Ins Transfer to Local Council Transfer to Road Fund	2,300,473 2,300,473 9,942,973 3,667,348 230,652 ture 1,317,011 2,776,616 80,906 115,687 134,434	333,013 73,140 268,438	638,267 650,154 8,052,703 3,675,70° 589,53 2,343,32 3,056,13 50,77 3,41	
Grants From International Organisations Other Projects Other Projects Otal Grant Receipts Fotal Receipts OPERATING EXPENSES Wages, Salaries and Allowances Social Security and Benefit Non-Salary, Non-Interest Recurrent Expendicurrent Transfers of which: Transfers to Tertiary Educational Ins Transfer to Local Council Transfer to Road Fund TSA Expenditure	2,300,473 2,300,473 9,942,973 3,667,348 230,652 1,317,011 2,776,616 80,906 115,687 134,434 380,900	333,013 73,140 268,438 394,271	638,267 650,154 8,052,703 3,675,70° 589,53 2,343,32° 3,056,13: 50,77° 3,41° 197,76°	
Grants From International Organisations Other Projects Fotal Grant Receipts Fotal Receipts DPERATING EXPENSES Wages, Salaries and Allowances Social Security and Benefit Non-Salary, Non-Interest Recurrent Expendit Current Transfers of which: Transfers to Tertiary Educational Ins Transfer to Local Council Transfer to Road Fund TSA Expenditure National Revenue Authority	2,300,473 2,300,473 9,942,973 3,667,348 230,652 1,317,011 2,776,616 80,906 115,687 134,434 380,900 207,721	333,013 73,140 268,438 394,271	638,267 650,154	
Grants From International Organisations Other Projects Fotal Grant Receipts Fotal Receipts Potal Receipts DPERATING EXPENSES Wages, Salaries and Allowances Social Security and Benefit Non-Salary, Non-Interest Recurrent Expendi Current Transfers of which: Transfers to Tertiary Educational International Transfer to Road Fund TSA Expenditure National Revenue Authority Domestic Interest	2,300,473 2,300,473 9,942,973 3,667,348 230,652 1,317,011 2,776,616 80,906 115,687 134,434 380,900 207,721 1,260,249	333,013 73,140 268,438 394,271 8,605 59,284	638,267 650,154 8,052,703 3,675,70° 589,536 2,343,32° 3,056,13° 50,77° 3,41° 197,76° 579,85° 254,72°	
Grants From International Organisations Other Projects Fotal Grant Receipts Fotal Receipts DPERATING EXPENSES Wages, Salaries and Allowances Social Security and Benefit Non-Salary, Non-Interest Recurrent Expenditurent Transfers to Tertiary Educational Instrument Transfers to Tertiary Educational Instrument Transfer to Road Fund TSA Expenditure National Revenue Authority Domestic Interest Capital Expenditure & Capital Transfers	2,300,473 2,300,473 9,942,973 3,667,348 230,652 ture 1,317,011 2,776,616 80,906 115,687 134,434 380,900 207,721 1,260,249 1,368,975	333,013 73,140 268,438 394,271 8,605 59,284 18,650	638,267 650,154 8,052,703 3,675,70° 589,536 2,343,32° 3,056,13° 50,77° 3,41° 197,76 579,85° 254,72° 1,497,100	
Grants From International Organisations Other Projects Fotal Grant Receipts Fotal Receipts Potal Receipts Potal Receipts Poperating Expenses Wages, Salaries and Allowances Social Security and Benefit Non-Salary, Non-Interest Recurrent Expendicurrent Transfers of which: Transfers to Tertiary Educational International Transfer to Road Fund TSA Expenditure National Revenue Authority Domestic Interest	2,300,473 2,300,473 9,942,973 3,667,348 230,652 1,317,011 2,776,616 80,906 115,687 134,434 380,900 207,721 1,260,249	333,013 73,140 268,438 394,271 8,605 59,284 18,650 197,416	638,267 650,154 8,052,703 3,675,70 589,53 2,343,32 3,056,13 50,77 3,41 197,76 579,85 254,72 1,497,10 1,593,01	
Grants From International Organisations Other Projects Fotal Grant Receipts Fotal Receipts DPERATING EXPENSES Wages, Salaries and Allowances Social Security and Benefit Non-Salary, Non-Interest Recurrent Expenditurent Transfers to Tertiary Educational Instrument Transfers to Tertiary Educational Instrument Transfer to Road Fund TSA Expenditure National Revenue Authority Domestic Interest Capital Expenditure & Capital Transfers	2,300,473 2,300,473 9,942,973 3,667,348 230,652 ture 1,317,011 2,776,616 80,906 115,687 134,434 380,900 207,721 1,260,249 1,368,975	333,013 73,140 268,438 394,271 8,605 59,284 18,650 197,416 308,088	638,267 650,154 8,052,703 3,675,70° 589,536 2,343,32° 3,056,13° 50,77° 3,416 197,760 579,85°	

	Budget for the year	Actuals For 2022	Actuals For 2022
	Jan 22 - Dec 22	Dec-22	Jan-Dec
	SLE 000	SLE 000	SLE 000
Financing Items Long Term Domestic Debt Short Term Domestic Debt Of which: Ways & Means Bridging Ioan Treasury Bills Loan Amortization Cheques payable and Others	1,135,500 1,595,000 328,691 642,000 199,562 (739,958) (100,000)	114,042 895,031 (79,740) 974,771 147,919 302,594	403,855 1,852,127 (720,985) 889,034 (170,828) (14,236)
Total Financing	1,890,542	1,459,585	2,070,917
Increase/ (Decrease) in Bank Balances during the period	2,472,913	743,743	(1,134,094)

FUNCTIONAL CLASSIFICATION OF EXPENDITURE AND ITEMS FOR THE MONTH OF DECEMBER, 2022

2022 NOVEMBER				2022 DECEMBE	
	Total Expenditure Jan-Nov	Personnel Expenditure (Including	Other Charges (Including	Domestic Development	Total Expenditure Jan-Dec
	SLE' 000	SLE, 000	SLE'000	SLE' 000	SLE' 000
PAYMENTS/	EXPENDITURE				
Operating Account					
on the Committee	1,372,703	87,628	66,145	-	1,526,476
Education Services	-	-			706 044
lealth Services	627,201	48,138	28,080	3,524	706,944
	100 100	56,050	6,597	37.971	581,109
Social Security and Welfare	480,490	30,030	0,057		-
)efence	386,015	19,542	103,166	3,077	511,800
Jeience	-			40.065	986,729
Public Order and Safety	843,971	38,030	63,763	40,965	900,129
	00 500	1,305	1,546	1,246	27,680
Recreation, Culture and Safety	23,583	1,303	.,	=	-
Housing Communities Amenities	s 11,444	829	1,335		13,608
Housing Communities Amende		*		-	00.010
Environmental Protection	73,728		6,491		80,219
	-	10.104	115,209	180.871	2,139,861
Economic Affairs	1,824,677	19,104	113,205		
General Public Services	2,672,240	135,526	72,960	12,031	2,892,757
Total Payments/Expenditure	8,316,053	406,153	465,292	279,684	9,467,182

BY ORDER

Richard S. Williams
Accountant General.



PUBLIC NOTICE

REDENOMINATION OF LEONE - FURTHER EXTENSION OF THE

TRANSITION PERIOD

Govt. Notice No. 40

Pursuant to section 18(1) of the Redenomination of the Leone (Consequential Provisions) Regulations, 2022, The Bank of Sierra Leone hereinafter referred to as the "Bank," hereby informs the general public that:

- The transition period, wherein 0 ld Leones (The Pre-Redenom ination Notes and Coins) shall continue to be legal tender in Sierra Leone, is hereby extended to 31st December, 2023.
- In the absence of any further extension, Old Leones shall cease to be Legal Tender in Sierra Leone on 1st January, 2024.
- The Bank, its designated Agents, Commercial Banks and other Financial Institutions in Sierra Leone shall continue to exchange the Old Leone for the redenominated currency (hereinafter referred to as New Leones) until 31st December 2023.
- 4. This Public Notice shall become effective on the date it is published in the Gazette.

DATED this 10th day of March, 2023.

KELFALA M. KALLON (Prof)

Governor.

LYL M